



Work smarter.





Work smarter:

With over 60 installations LDMS is a world leader in laboratory information systems for the cement & bulk construction materials industries. **CEMENT QUALITY**



What does LDMS bring to your operation?



testing and a direct link to process control the quality of your output is assured.



Insurance

Certificates produced by LDMS can be instantly audited to verify:

- Testing Procedures,
- Instrument Calibration
- Personnel Qualifications

Helps with Sarbanes-Oxley compliance.






LDMS delivers on your journey towards Industry 4.0 and digitalization



LDMS becomes the Hub of your Lab





How does LDMS bring value to your operation?

LDMS maximizes your lab's value by turning raw data into actionable knowledge.



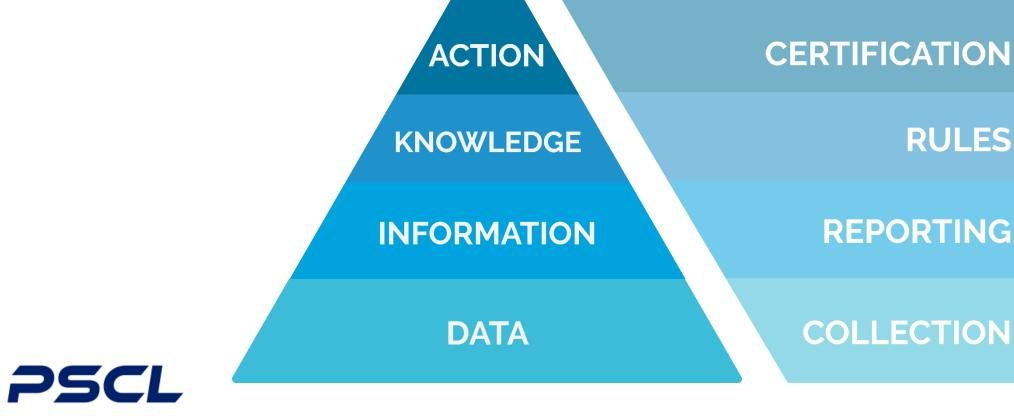


Laboratory Data Management System



Data Management

Work smarter.



Laboratory Data Management

System

Data Management

The LDMS difference starts with getting data into the system

<u>Manual Input</u>



Range Checking

Reduce manual entry errors with range checking Real Time Results

2

Calculations are updated in real time upon user entry User Certifications

Only qualified staff

can enter data

3

Calibration

Only properly calibrated instruments can be used

Δ

Instrument



Data Management

The LDMS difference starts with getting data into the system

<u>Automated Input</u>



Multi-Value Instruments

XRF, XRD, PSD use multi-value analysis that's attached automatically to the sample

Single Value Instruments

2

Calculations are updated in real time upon user entry

Process Data

3

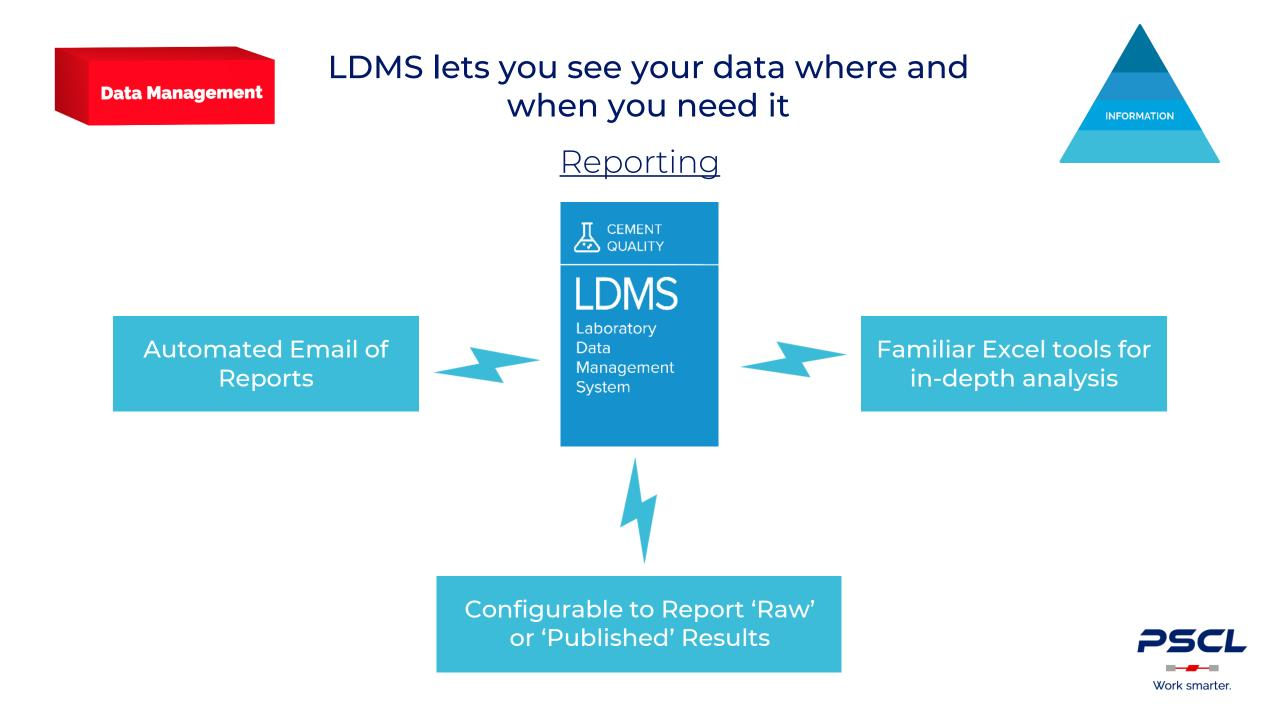
Only qualified staff can enter data

Microscopy Image Analysis

Δ

Helps turn you chemists knowledge into repeatable results.





LDMS helps you understand your data

Calculations



Calculations are part of Configuration

Assurance that results are achieved the same way every time

Real Time Calculations

2

You can see your result immediately and will know if there are any range violations immediately

Auditing

3

Know how you obtained every result

Modular Calculation Capability

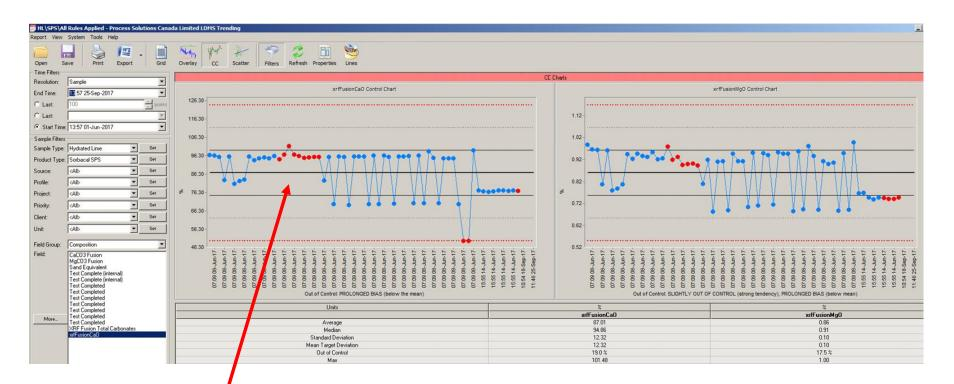
Δ

LDMS is always building for the future



LDMS helps you understand your data

Control Chart (SQC/SPC)



Laboratory Data Management

System

Control Charts can show clearly when the process is out of control and when action needs to be taken The CC (Control Chart) Monitor program runs in the background. It continuously checks for rule violations. Once these violations are detected the end users are alerted to this event.



KNOWLEDGE

LDMS Data Management - Action

PROCESS

Results are written directly and without delay to the control system historian or PLC allowing for control algorithm integration for **immediate quality improvement**

CERTIFICATES

Certificates produced by LDMS can be instantly audited to verify:

Testing Procedures,Instrument CalibrationPersonnel Qualifications

Laboratory Data System

ACTION



CEMENT QUALITY

LDMS allows you to manage the different roles and responsibilities within your lab

People

Management



Work smarter.

• Shift Analyst

- Control Room Operator
- Physical Lab Analyst
- Central / Chemical analyst
- Lab / Quality Manager
- Process Engineer
- Quality / Production Manager
- Corporate User / Manager

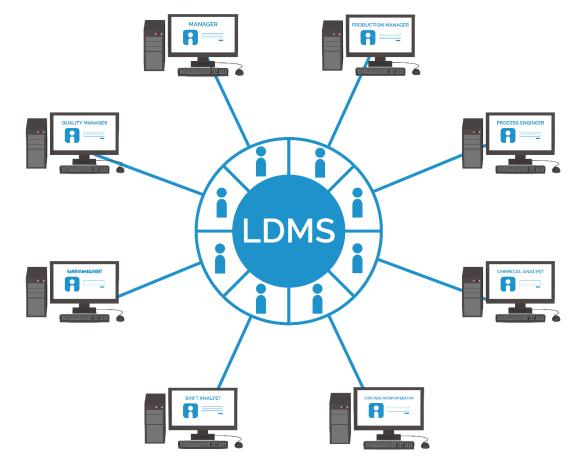


LDMS

1

Laboratory Data Management System





LDMS allows you to manage the different roles and responsibilities within your lab

LDMS puts the right tools in front of users based on their role in your organization





When they log in, users will see a unique interface based on what is required to do their job.

People Management

LDMS scheduling endures that your staff know what tests to do and when




- Prevent missed tests.
- Enjoy the ease of multi-task management





Sample Schedules Based on Shift



Break Schedules

Start Time	End Time	SiOz(%)	Alzo3(%)	FezO3(%)	CaO(%
2020-04-07-0500	2020-04-07 0501	3.12	0.62	0.55	55.66
2620 04 07 0531	2020 04 07 0602	2.60	0.46	0.52	51.79
2020-04-07-0502	2020-04-07 0603	2.37	0.39	0.28	52.80
2020-01-02-0503	2020-04-07-0534	2.74	0.50	0.40	51.96
2020-04-07-0504	2020-04-07 0605	4.38	0.96	0.51	49.41
2010-01-02-0505	2020-04-07 0635	3,47	0.78	0.31	51.61
2620 04 07 0536	2020 64 07 0637	1.76	0.44	0.59	51.57
2020-04-07-0507	2020-04-07-0539	2.61	0.64	0.56	50.91
2620 01 07 0508	2020-04-07-0403	3.40	0.70	0.56	5C.91
2020-04-07 0535	2020-04-07 0613	2.95	0.68	0.31	51.76
2010-01-07-0510	2020-04-07-0511	3,24	0.76	0.34	61.57
2020 04 07 0511	2020 04 07 0612	4.05	0.87	0.37	56.97
2020-06-07-0512	2020-04-07-0613	4.27	58.0	0.67	79.16
2620 0/ 07 0514	2020-04-07-0415	2.75	0.60	0.70	49.50
2020-06-07-0515	2020-04-07/0616	1.99	0.47	0.26	52.94
2010-01-07-0516	2020-04-07-0617	2,09	0.52	0.57	51.11
2020 04 07 0517	2020-04-07-0618	1.95	0.49	0.53	54.57
2050-00-07-0518	2020-04-07-0619	2.15	0.46	0.41	51.68
2020/07/07/0519	2020-04-07-0423	3.02	0.58	0.49	50.71

Report Schedules








Range Violations and Alarms

User is immediately notified of range violations

Helps your people reduce errors.



Ranges can be configured to require confirmation from supervisors

Problems are immediately escalated to a level where they can be dealt with.





Security/Integrity

LDMS provides field proven Data Integrity ...because you never need it until you need it



DATA AUDIT

- Every entry is has an audit trail
- Out-of-range or re-test can require user comment
- Complete sample tracking history

DATA SECURITY

- Data entry controlled by authorisation and user capability
- Out-of-range entries requiring supervisor or second-user verification
- Physical key login allows multi-station use.
- ✓ Published results are locked from overwrite







LDMS brings value to your operation with its unique blend of **Data Management, People Management** & Security







LDMS Enterprise Functionality





Contact Us









15209 – 112 Avenue NW Edmonton, AB T5M 2V7





Work smarter.

pscl.com